iSmartGate-01W

Main description

iSmartGate-01W a low-cost, industrial product, which allows you to control two relay outputs through your Smartphone iPhone or Android. You do not need an internet connection for its use only with your network Wi-Fi.

With **iSmartGate-01W** you will be able to control the opening or closing of your garage door as the main function. You can also set it to turn off or shut lights, arm or disarm your alarm and even open or close the shutters of your house, and all this through your Wi-Fi.

Guaranteed Security 100%

With its 128-bit encryption and our **Xgencoderm**, technology, no data frame will ever be repeated, ensuring security from curious neighbors, between your smartphone and your iSmartGate.

Usability:

iSmartGate-01W has a display and 3 buttons with which you can set up the Login and Password to access the control of your computer using your smartphone and the app iSmartgate, available at AppStore and Google Play, without having to configure with a PC.

CE

1. iSmartGate-01W does not have Access Point mode, it acts in AP Client mode.

DESCRIPTION

ISMARTGATE-01W

DESCRIPTION	ISIMARIOATE-OTW	
Power	110AC-220AC Universal Input Power	
Power Consumption	Up to 6W.	
Standard	IEEE 802.11b ONLY	
Frequency	2.4 GHz	
Data Rate	Up to 11 Mbps	
Modulation	CCK (11/5.5 Mbps), DQPSK (2 Mbps), DBPSK (1 Mbps)	
Typical Transmit Power	16 dBm typical	
Receive Sensitivity	-66 dBm @ 11 Mbps	
Connector	1 x RP-SMA	
WEP	64/128-bit encryption (RC4)	
WPA/WPA2/802.11i	128-bit TKIP/CCMP (AES) encryption	
	Enterprise mode (802.1X): LEAP (WEP only), PEAP, TTLS, TLS; EAP-FAST, GTC, MD5, OTP, PAP, CHAP, MSCHAP, MSCHAPv2, TTLS-MSCHAPv2	
	Pre-shared key mode (PSK/Personal)	
Serial Port	No serial Port	
LEDs	Status Led, Output rele 1 Led, Output Rele 2 Led.	
Outputs	2 relay (see table 1 for maximum load on each relay)	
Maximum Switching Current	2A on each relay (see table 1)	
Maximum Switching Voltage	250 VAC on each relay (see table 1)	
Display	8 characters with background lighting	
Switch buttons	3	
Mouting	DIN rail	
Operating Temperature	-25°C a 75°C	

APROVALS	DESCRIPTION	RESULTS
UNE-EN 61000-3-2:2006 + A1:2010 + A2:2010	Harmonics	Class A
UNE-EN 61000-3-3:2009	Flicker	PASS
UNE-EN 55016-2-1:2009	Conducted emissions	Class B
UNE-EN 55016-2-3:2011 + A1:2011	Radiated Emissions	Class B
UNE-EN 61000-4-2:2010	Electrostatic Discharge Immunity	A Criterion*
UNE-EN 61000-4-2:2007 + A1:2008 + A2:2011	Radiated, RF, Electromagnetic Field Immunity	A Criterion
UNE-EN 61000-4-4:2005 + CORR:2010 + A1:2010	Fast Transient / Burst Inmmunity	B Criterion
UNE-EN 61000-4-5:2007 + CORR:2010	Surge Immunity	A Criterion
UNE-EN 61000-4-6:2009	Innumity Conducted	A Criterion
UNE-EN 61000-4-11:2005	Coltage dips ans short interruptions Immunity	A Criterion*

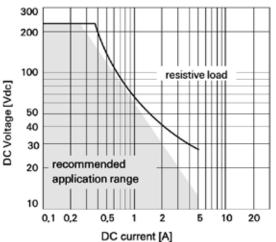
(See manual).

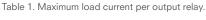
rather thanks to the wireless connectivity at its

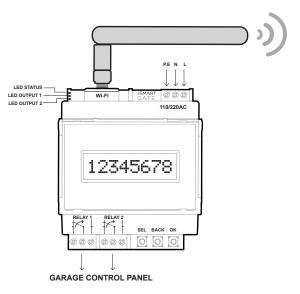
disposal, it will connect to your Wi-Fi (WLAN).

With iSmartGate-01W it will not be necessary to pass an ethernet cable to the door of your garage, but

PLUG'N'Play:







*See EMC Test Report documentation on www.v2fe.com



VIRTUAL TO FACTUAL ELECTRONICS www.v2fe.com